

## Email Client Settings for iPhone (Generic iPhone Example)

For details about IMAP/SMTP settings see [general email client settings](#) article.

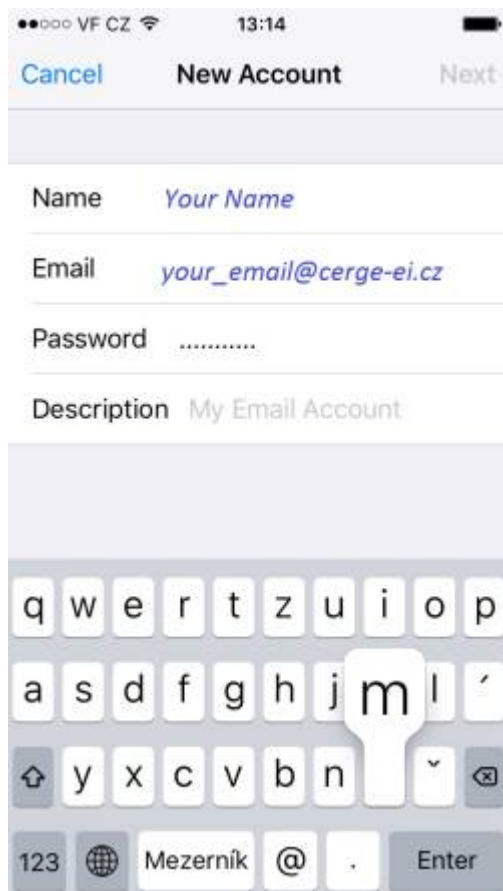
create new account - **Zimbra** ==== Press Settings > Mail > Add Account > Other > Add Mail Account

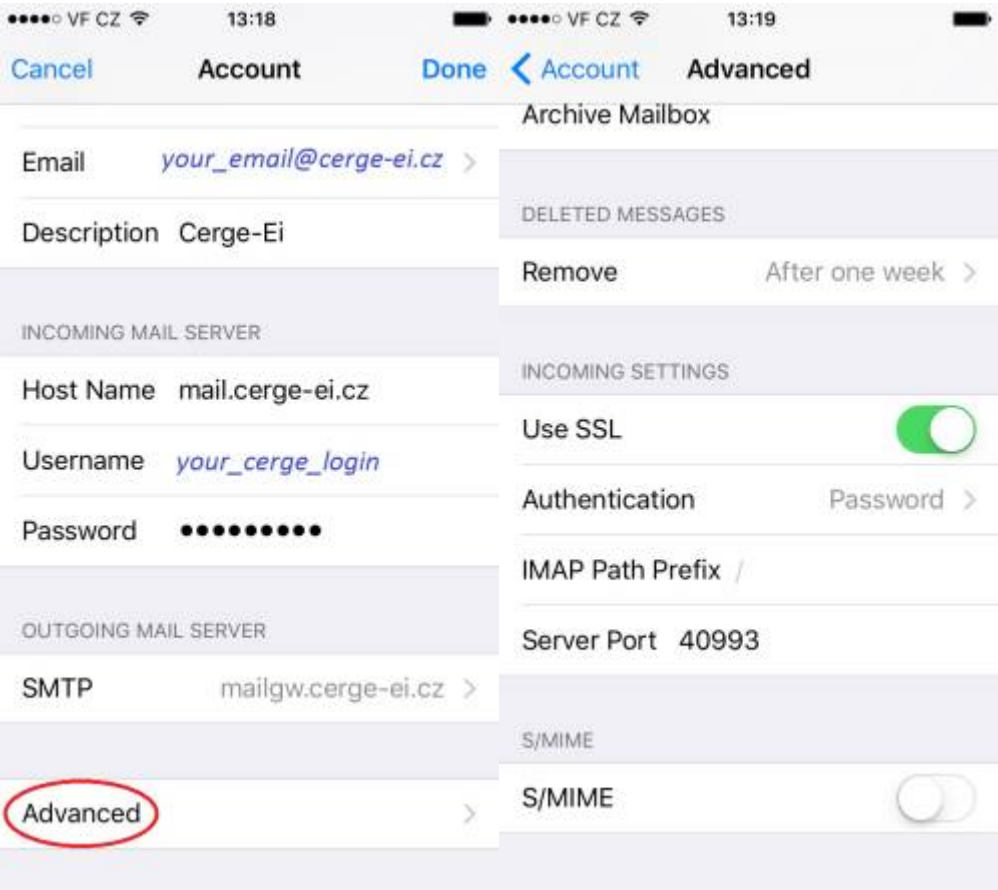
iphone\_01.jpg iphone\_02.jpgiphone\_03.jpgiphone\_04.jpg =====

=====

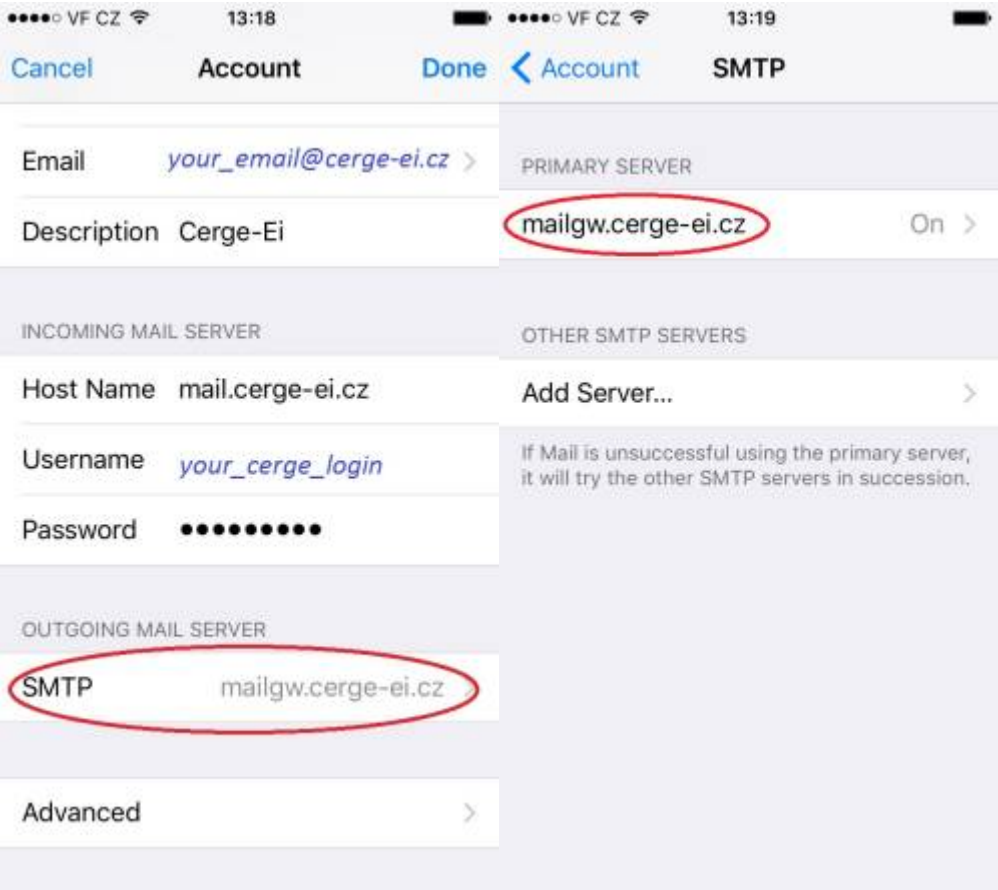
Fill your credentials > Incoming and Outgoing server > Press Advanced and change Incoming Settings

=====





====  
Check Outgoing mail server settings =====



Cancel

mailgw.cerge-ei.cz

Done

Server

OUTGOING MAIL SERVER

Host Name

mailgw.cerge-ei.cz

Username

your\_cerge\_login

Password

••••••••

Use SSL

Authentication

Password >

Server Port

587

From:

<https://wiki.cerge-ei.cz/> - **CERGE-EI Infrastructure Services**

Permanent link:

[https://wiki.cerge-ei.cz/doku.php?id=public:emai:client\\_settings\\_iphone&rev=1537192299](https://wiki.cerge-ei.cz/doku.php?id=public:emai:client_settings_iphone&rev=1537192299)

Last update:

**2018-09-17 13:51**

